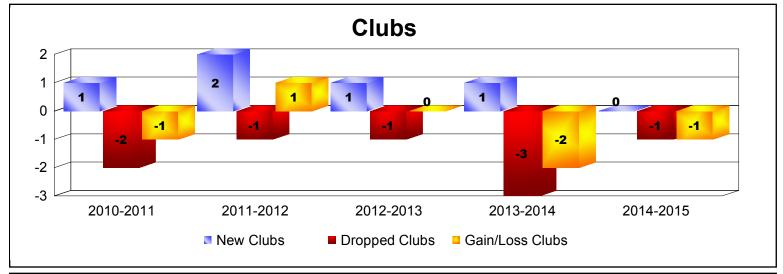
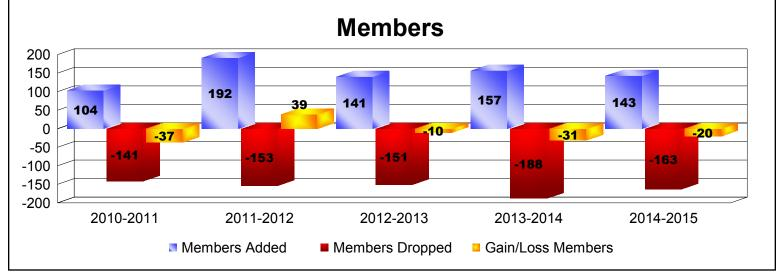
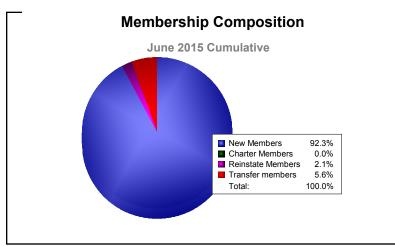
District 13 G

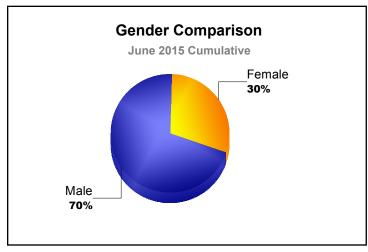
As of June 2015 Cumulative

Year	New Clubs	Dropped Clubs	Gain/ Loss Clubs	New Members	Charter Members	Reinstate Members	Transfer Members	Total Member Added	Total Members Dropped	Gain/ Loss Members
2010-2011	1	-2	-1	71	26	1	6	104	-141	-37
2011-2012	2	-1	1	127	55	7	3	192	-153	39
2012-2013	1	-1	0	102	37	1	1	141	-151	-10
2013-2014	1	-3	-2	124	25	2	6	157	-188	-31
2014-2015	0	-1	-1	132	0	3	8	143	-163	-20
Average	1	-2	-1	111	29	3	5	147	-159	-12









MBR0065 Page 1 of 1 7/23/2015 9:07:33AM